
Vorlesung Mensch-Maschine-Interaktion

Albrecht Schmidt

Embedded Interaction Research Group LFE Medieninformatik Ludwig-Maximilians-Universität München http://www.hcilab.org/albrecht/



MMI 2005/2006

Chapter 7 Evaluation

(selected topics)


- 7.1 User studies (cont.)
- 7.2 Heuristic Evaluation
- 7.3 Minimal Usability Lab
- 7.4 Cognitive Walkthrough
- 7.5 Questionnaires and Interviews



MMI 2005/2006

Further Issues

- Consent form get written consent from participants
 - Templates available on the Internet
 - · May be checked with the legal department / review board
- Let participants know what they are doing
 - What is the participant expected to do
 - Procedure
 - How long will it take, breaks
 - What is the study for in general but do NOT tell about the specific purpose or your hypotheses
- Make sure they know
 - · Quality of a UI / software is tested
 - They are NOT tested
- Ethical Issues



MMI 2005/2006

Participants Cor	sent Form
Study	Institution
Email:	Date of Birth:
my question I have volung study inform with the systeaching pucconfidential	informed on the procedure and purpose of the study and as have been answer to my satisfaction. Intered to take part in this study and agree that during the nation is recorded (audio and video as well as my interaction stem). This information may only be used for research and irpose. I understand that my participation in this study is . All personal information and individual results will not be third parties without my written consent.
I understan time.	d that I can withdraw from participation in the study at any

Chapter 7 Evaluation

(selected topics)

- 7.1 User studies
- 7.2 Heuristic Evaluation
- 7.3 Minimal Usability Lab
- 7.4 Cognitive Walkthrough
- 7.5 Questionnaires and Interviews




MMI 2005/2006

Slide 5

Why evaluate? Goals of user interface evaluation


- Ensure functionality (effectiveness)
 - · Assess (proof) that a certain task can be performed
- Ensure performance (efficiency)
 - Assess (proof) that a certain task can be performed given specific limitations (e.g. time, resources)
- Customer / User acceptance
 - · What is the effect on the user?
 - Are the expectations met?
- Identify problems
 - · For specific tasks
 - For specific users
- Improve development life-cycle
- Secure the investment (don't develop a product that can only be used by fraction of the target group – or not at all!)



MMI 2005/2006

There is not a single way ...

- Different approaches
 - Inspections
 - Model extraction
 - Controlled studies
 - Experiments
 - Observations
 - Field trails
 - Usage context
- Different results
 - Qualitative assessment
 - Quantitative assessment




MMI 2005/2006

Slide 7

Usability Methods are often not used!

- Why
 - · Developers are not aware of it
 - · The expertise to do evaluation is not available
 - · People don't know about the range of methods available
 - Certain methods are to expensive for a project (or people think they are to expensive)
 - · Developers see no need because the product "works"
 - · Teams think their informal methods are good enough
- starting points
 - Discount Usability Engineering http://www.useit.com/papers/guerrilla_hci.html
 - Heuristic Evaluation


http://www.useit.com/papers/heuristic/



MMI 2005/2006

Inspections & Expert Review

- Throughout the development process
- Performed by developers and experts
- External or internal experts
- Tool for finding problems
- May take between an hour and a week
- Structured approach is advisable
 - reviewers should be able to communicate all their issues (without hurting the team)
 - reviews must not be offensive for developers / designers
 - · the main purpose is finding problems
 - solutions may be suggested but decisions are up to the team



MMI 2005/2006

Slide 9

Inspection and Expert Review Methods


- Guideline review
 - · Check that the UI is according to a given set of guidelines
- Consistency inspection
 - Check that the UI is consistent (in itself, within a set of related applications, with the OS)
 - Birds's eye view can help (e.g. printout of a web site and put it up on the wall)
 - Consistency can be enforced by design (e.g. css on the web)
- Walkthrough
 - Performing specific tasks (as the user would do them)
- Heuristic evaluation
 - Check that the UI violates a set (usually less than 10 point) rules



MMI 2005/2006

Informal Evaluation

- Expert reviews and inspections are often done informally
 - · UIs and interaction is discussed with colleagues
 - People are asked to comment, report problems, and suggest additions
 - Experts (often within the team) assess the UI for conformance with guidelines and consistency
- Results of informal reviews and inspections are often directly used to change the product
- ... still state of the art in many companies!
- Informal evaluation is important but in most cases not enough
- Making evaluation more explicit and documenting the findings can increase the quality significantly
- Expert reviews and inspections are a starting point for change




MMI 2005/2006

Slide 11

Discount Usability Engineering

- Low cost approach
- Small number of subjects
- Approximate
 - · Get indications and hints
 - Find major problems
 - Discover many issues (minor problems)
- Qualitative approach
 - · observe user interactions
 - user explanations and opinions
 - anecdotes, transcripts, problem areas, ...
- Quantitative approach
 - · count, log, measure something of interest in user actions
 - speed, error rate, counts of activities



MMI 2005/2006

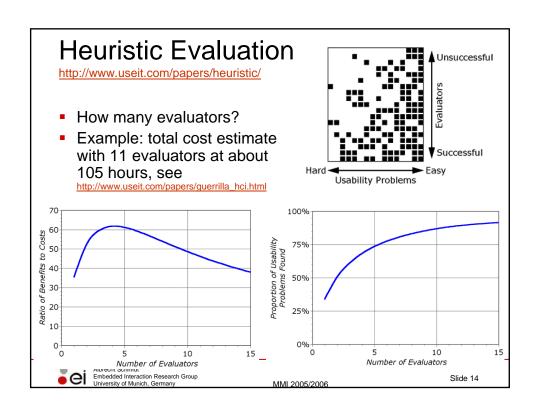
Heuristic Evaluation

http://www.useit.com/papers/heuristic/

- Heuristic evaluation is a usability inspection method
- systematic inspection of a user interface design for usability
- goal of heuristic evaluation
 - to find the usability problems in the design
- As part of an iterative design process.
- Basic Idea: Small set of evaluators examine the interface and judge its compliance with recognized usability principles (the "heuristics").



MMI 2005/2006



Heuristic Evaluation - Heuristics

- Heuristics suggested by Nielsen
 - · Visibility of system status
 - · Match between system and the real world
 - User control and freedom
 - · Consistency and standards
 - Error prevention
 - · Recognition rather than recall
 - · Flexibility and efficiency of use
 - Aesthetic and minimalist design
 - Help users recognize, diagnose, and recover from errors
 - Help and documentation
- Depending of the product and goals a different set may be appropriate



MMI 2005/2006

Slide 15

Heuristic Evaluation - Steps


- Preparation
 - · Assessing appropriate ways to use heuristic evaluation
 - Define Heuristics
 - Having outside evaluation expert learn about the domain and scenario
 - · Finding and scheduling evaluators
 - · Preparing the briefing
 - Preparing scenario for the evaluators
 - Briefing (system expert, evaluation expert, evaluators)
 - Preparing the prototype (software/hardware platform) for the evaluation
- Evaluation
 - Evaluation of the system by all evaluators
 - · Observing the evaluation sessions
- Analysis
 - Debriefing (evaluators, developers, evaluation expert)
 - compiling list of usability problems (using notes from evaluation sessions)
 - Writing problem descriptions for use in severity-rating questionnaire
 - Severity rating



MMI 2005/2006

Heuristic Evaluation - Severity Rating

- Severity ratings are used to prioritize problems
- Decision whether to release a system or to do further iterations
- The severity of a usability problem is a combination of three factors:
 - The frequency with which the problem occurs: Is it common or rare?
 - The impact of the problem if it occurs: Will it be easy or difficult for the users to overcome?
 - The persistence of the problem: Is it a one-time problem that users can overcome once they know about it or will users repeatedly be bothered by the problem
- 0 to 4 rating scale to rate the severity of usability problems:
 - 0 = I don't agree that this is a usability problem at all
 - 1 = Cosmetic problem only: need not be fixed unless extra time is available on project
 - 2 = Minor usability problem: fixing this should be given low priority
 - 3 = Major usability problem: important to fix, so should be given high priority
 - 4 = Usability catastrophe: imperative to fix this before product can be released



MMI 2005/2006

Slide 17

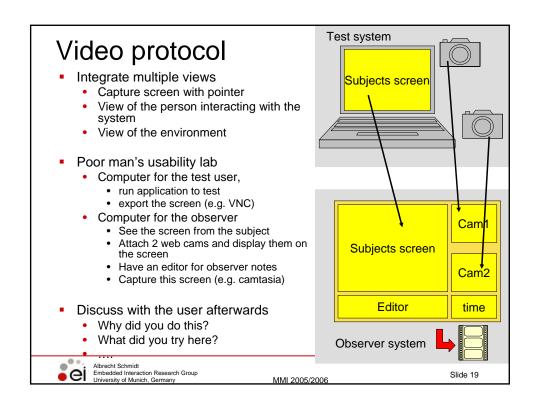
Chapter 7 Evaluation

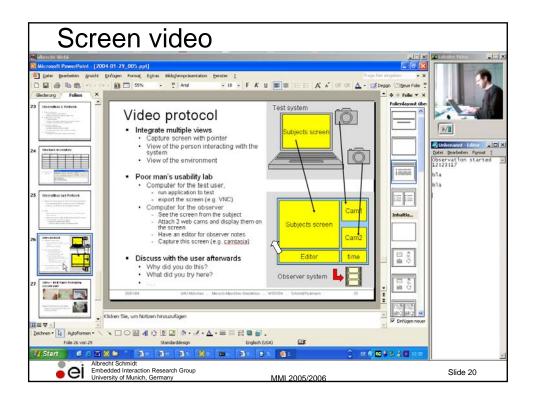
(selected topics)

- 7.1 User studies
- 7.2 Heuristic Evaluation
- 7.3 Minimal Usability Lab
- 7.4 Cognitive Walkthrough
- 7.5 Questionnaires and Interviews



MMI 2005/2006





Chapter 7 Evaluation

(selected topics)

- 7.1 User studies
- 7.2 Heuristic Evaluation
- 7.3 Minimal Usability Lab
- 7.4 Cognitive Walkthrough
- 7.5 Questionnaires and Interviews



MMI 2005/2006

Slide 21

Cognitive Walkthrough

Dix et al. Chapter 11

- For interfaces that can be learned by exploration
- Experts step through a task to question the design
 - · focusing on the users' knowledge and goals
 - asking whether the users will experience difficulties at each step
- Requirements
 - A description of the system prototype i.e where will it be located, exact wordings of menus or a prototype.
 - A description of the task the user will be expected to do the most common
 - · A list of the correct actions that are required to complete the task
 - A description of who the users will be, their experience and prior knowledge



MMI 2005/2006

Cognitive Walkthrough - Questions Dix et al. Chapter 11

- Evaluator works through the action list and at each step they ask:
 - 1. Will users be trying to produce whatever effect the action has?
 - 2. Will users see the control (button, menu, switch, etc.) for the desired action?
 - 3. Once users find the control, will they recognize that it produces the effect they want?
 - 4. After the action is taken, are the users given adequate feedback, so they can go on to the next action with confidence?



MMI 2005/2006

Slide 23

Organizing a Cognitive Walkthrough Dix et al. Chapter 11

- Requires good and precise documentation
 - task description
 - details on action steps
 - user information
- For each action step the evaluator comments of the four questions
- If the answer to any question is no, this indicates a usability problem → create a separate report
- For each problem found the evaluator should give a severity rating (helps to set priorities)



MMI 2005/2006

Chapter 7 Evaluation

(selected topics)

- 7.1 User studies
- 7.2 Heuristic Evaluation
- 7.3 Minimal Usability Lab
- 7.4 Cognitive Walkthrough
- 7.5 Questionnaires and Interviews




MMI 2005/2006

Slide 25

Questionnaires and Interviews

- Lot of information available in psychology, communication studies, market research
- ...here is just a quick overview
- Process to get the "right" questions
 - Brainstorm (within the project/design team) on issues that are relevant and should be put to the users
 - Select the set of relevant questions (make the size appropriate, don't ask questions you are not interested in)
 - Create a first version of the questionnaires or interviews
 - Run a few pilot interviews/questionnaires
 - Discuss the answers/results given did participants understand what you wanted to ask them?
 - · Potentially redesign the questionnaires or interviews
 - Run the interviews/questionnaires



MMI 2005/2006

Interviews

- Find out about users viewpoint
- Level of detail is not predetermined
- Allows more explanation and going into detail
- Open ended questions
- Good for exploration
- Often very dependent on the interviewer
- How to interview
 - Prepare a set of questions (core set for some consistency)
 - · Ask question neutral and do not imply answers
 - "what is your opinion on the audio feedback" vs.
 "did you think the use of the audio feedback was really helpful"
- Group interviews
 - More discussion style
 - Finding a consensus
 - Often only the opinion of a few people in the group



Albrecht Schmidt
Embedded Interaction Research Group
University of Munich, Germany

MMI 2005/2006

Interviews

- Recognize the users response
- Problem
 - Time consuming
 - Interviewer can "steer" the outcome
- Examples
 - Retrospective interview after a test session
 - Show video recording and ask questions
 - · Ask questions to clarify situations
 - Critical incident interviews
 - Ask about critical situation related to the software product
 - · Rare events that may still be important



Albrecht Schmidt
Embedded Interaction Research Group
University of Munich, Germany

MMI 2005/2006

Questionnaires/Surveys

- To reach larger groups
- Initial effort may be large (creating the questionnaire and the analysis function)
- Creating them online (or at least machine readable) saves time
- Little effort per participant after the questionnaire is created
- Good for statistical analysis of results
- ... however if the questions are not good or the participants responding are the wrong ones the results may be poor




MMI 2005/2006

Slide 29

Questionnaires/Surveys

- How to create a questionnaire
 - Find out what the information is that you are you interested in
 - What should be analyzed and how should it be analyzed
 - What will the results be used for (e.g. redesign, new product, new features)
- Who is the audience
 - · Specify the audience for questionnaire
 - · How will representative participants be found
- What technology / approach will be used
 - Online / Webpage
 - Software
 - Paper



MMI 2005/2006

Style of Questions

- General
 - Explorative
 - · Establish background
- Open ended questions
 - · Set of answers are not pre-determined
 - · Ask for opinion or subjective general comments
 - · E.g. "what would you like to have different change on this web page"
 - · Very hard to analyze automatically
- Closed questions
 - Types
 - Scalar
 - Ranked
 - Alternatives
 - Multiple choice
 - · Response is restricted to alternatives
 - · can be easily analyzed
- sometimes combined
 - "how did you hear about us? TV, Radio, Google, other.



Albrecht Schmidt
Embedded Interaction Research Group
University of Munich, Germany

MMI 2005/2006

Closed Questions be specific

- Minimize interpretation for responses!
 - · alternative answers should be very specific

how often do you use computers at work:

- frequently
- O sometimés
- O rarely

how often do you use computers at work on a typical work day

- O more than 6 hours a day
- O between 1 and 6 hours a day
- No less than 1 hr a day
- For closed questions you must cover all sensible answers
- Watch the language (clear, avoid jargon)




Albrecht Schmidt
Embedded Interaction Research Group
University of Munich, Germany

MMI 2005/2006

Question Formats Scalar

- Odd number allow neutral value I found the audio feedback annoying Disagree 1 2 3 4 5 Agree
- even number forces a choice
 I found the audio feedback annoying
 Disagree 1 2 3 4 5 6 Agree
- Likert scale. 1-to-5 (or 1-7, 1-9)
 - 1. strongly disagree
 - 2. disagree
 - 3. undecided
 - 4. agree
 - 5. strongly agree



MMI 2005/2006

Slide 33

Question Formats Ranked

- As participants to rank options
- Example

What method did you use most often to print the document?

Please rank 1=most often, 2=middle, 3=least often

Keyboard [3] Toolbar [1] Menu [2]

Forces a choice on the participants



MMI 2005/2006

Question Formats Alternatives & Multi Choice

- Alternatives
 - · Give different options but only one can be selected
 - Example what is your preferred way for electronic communication?

 [X] Email

 [] Fax

 [] SMS

 [] Video conferencing
- Multiple choice
 - Give different options allow to select multiple of them
 - Example
 what forms of electronic communication have you use in the last
 6 weeks?
 [X] Email
 - X] Email X] Fax X] SMS
 - X Video conferencing



MMI 2005/2006

Slide 35

Examples of methods used in different phases

- Analysis
 - Goal & user analysis
 - Task analysis
 - Contextual enquiry and observations
- Early design phase
 - Sketches and paper prototypes
 - Cognitive walkthroughs
 - Heuristic evaluation
- Late design phase
 - Functional prototypes
 - User studies and experiments

- Implementation
 - User studies
 - Functional tests
 - Acceptance tests
 - Performance tests
- Operational product
 - Support analysis
 - Interaction logs
 - Field studies
 - Acceptance tests



MMI 2005/2006

References

Alan Dix, Janet Finlay, Gregory Abowd and Russell Beale. (1998)
 Human Computer, Interaction (second edition), Prentice Hall, ISBN 0132398648 (new Edition announced for October 2003)

MMI 2005/2006

- Ben Shneiderman. (1998) Designing the User Interface, 3rd Ed., Addison Wesley; ISBN: 0201694972
- Discount Usability Engineering http://www.useit.com/papers/guerrilla_hci.html
- Heuristic Evaluation http://www.useit.com/papers/heuristic/

