4 Overview on Approaches to Multimedia Programming

- 4.1 History of Multimedia Programming
- 4.2 Squeak and Smalltalk: An Alternative Vision
- 4.3 Director and Lingo: Advanced Multimedia Authoring
- 4.4 Frameworks for Multimedia Programming

Literature:

http://www.cs.sunysb.edu/~tony/364/historyofMM/
historyofMM.html
Mark Guzdial: History of Squeak
Lecture notes at http://coweb.cc.gatech.edu/cs2340/3608
http://minnow.cc.gatech.edu/squeak/3139

Ludwig-Maximilians-Universität München

Prof. Hußmann

Multimedia-Programmierung – 4 - 1

Ivan Sutherland's Sketchpad, 1963



First object-oriented drawing program Master and instance drawings Rubber bands Simple animations

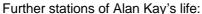
Alan C. Kay

- U. Utah PhD student in 1966
 - Read Sketchpad, Ported Simula
- · Saw "objects" as the future of computer science
- · His dissertation:

Flex, an object-oriented personal computer

- A personal computer was a radical idea then
- How radical?

"There is no reason anyone would want a computer in their home." (Ken Olsen, Digital Equipment Corp, 1977)



- Stanford Artificial Intelligence Laboratory
- Xerox PARC
- Apple, Atari
- Disney Interactive
- Viewpoints Research Institute
- Hewlett-Packard

from M. Guzdial

Ludwig-Maximilians-Universität München

Prof. Hußmann

Multimedia-Programmierung – 4 - 3

The FLEX Machine

- "A personal computer for children of all ages"
- · Includes pointing device




Ludwig-Maximilians-Universität München

Prof. Hußmann

The Dynabook Vision

- Small, handheld, wireless(!) device a new medium
- Can be used creatively by everybody, in particular children, for learning
- Xerox PARC Learning Research Group, early 70s



Tablet PC, 2004

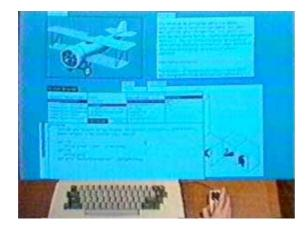


Ludwig-Maximilians-Universität München

Prof. Hußmann

Multimedia-Programmierung – 4 - 5

Xerox PARC Learning Research Group: Smalltalk-72



- Object-oriented programming system
 - Mouse
 - Windows
 - Icons
 - Pop-up menus
- Uses simple objectoriented language "Smalltalk"
- Idea of user interface: Make computers easy to use for everybody
- Idea of language: make programming both more simple and more powerful (e.g. include multimedia: sound)

Ludwig-Maximilians-Universität München

Prof. Hußmann

The Alto

- The machine the prototype of which impressed Steve Jobs so much that he decided to produce the Lisa/Macintosh kind of computers for the mass market (1979)
 - Graphical user interface
 - Networked via Ethernet
 - Programming language Smalltalk



Ludwig-Maximilians-Universität München

Prof. Hußmann

Multimedia-Programmierung - 4 - 7

History of Multimedia Authoring

- 1965: Douglas Engelbart: "Augmenting Human Intellect: A Conceptual Framework" ("intelligence amplifier")
 - Leads to multiple windows, mouse, hypertext, composite text/graphic editing, outlining software....
- · Text-based Hypertext Authoring:
 - 1965, Ted Nelson: "Hypertext"
 - 1968, Andries Van Dam: Hypertext Editing System
 - 1972, CMU: "ZOG" Hypertext collaboration tool
- 1976: DARPA proposal "multiple media"
- 1982, Peter Brown: "Guide", Hypertext authoring with graphical interface
- 1984: Apple Macintosh
- 1985: Windows 1.0
- 1985: Commodore Amiga:
 - The first true multimedia computer (advanced graphics, sound, video)
- 1985: MIT Multimedia Lab (Negroponte, Wiesner)
- 1986: Xerox PARC "NoteCard"
- 1987: Apple HyperCard
- 1988: Macromedia Director

Ludwig-Maximilians-Universität München

Prof. Hußmann

Commodore Amiga



- Erscheinungsjahr: Mitte 1985 (Deutschland 1986)
- Arbeitsspeicher 256KByte Chip-Ram
- CPU: Motorola 68000, 7,16Mhz NTSC, 7,09Mhz PAL
- Grafik (u.a.): 320*200/256 (32/4096 Farben) 640*200/256 (16 Farben)
- Sound: 8Bit 4 Kanal Stereo, 29Khz
- Massenspeicher: 1 Diskettenlaufwerk 880KByte
- Betriebssystem: Kickstart 1.0, 1.1, 1.2, 1.3 (Rom auf Diskette)
- Einführungspreis: 6000,- DM

Ludwig-Maximilians-Universität München

Prof. Hußmann

Multimedia-Programmierung - 4 - 9

Atari Mega ST



- 1988
- CPU Motorola 68000 8 MHz
- Ram 1 bis 4 MByte
- Grafik
 - 640 x 200 (4 Farben)
 - 320 x 200 (16 Farben)
- Tongenerator: 3 Stimmen
 - MIDI Interface
- Ca. 2000 DM
- Typische Anwendungen:
 - Spiele
 - Musik
 - Ausbildung (Schulen)

Ludwig-Maximilians-Universität München

Prof. Hußmann

4 Overview on Approaches to Multimedia Programming

- 4.1 History of Multimedia Programming
- 4.2 Squeak and Smalltalk: An Alternative Vision

Squeak

EToys: Visual Programming in Squeak Introduction to Smalltalk

- 4.3 Director and Lingo: Advanced Multimedia Authoring
- 4.4 Frameworks for Multimedia Programming

Literature:

http://www.squeakland.org

Ludwig-Maximilians-Universität München

Prof. Hußmann

Multimedia-Programmierung – 4 - 11

Back to the Future: Squeak

- Smalltalk:
 - Developed 1972
 - Commercial versions from 1980 on
- 1995: Alan Kay, Dan Ingalls, Ted Kaehler at Apple
 - Still want "A development environment in which to build educational software that could be used—and even programmed—by non-technical people and by children"
 - Build on Open Source Software strengths
 - » Use the distributed power of Internet-based programmers
 - Available Smalltalk versions had lost many media capabilities
- · Later on, the Squeak team moves to Disney
 - "Its all about media"
- Multimedia in Squeak:
 - 16 voice music synthesis
 - 3-D graphics, MIDI, Flash, sound recording
 - Network: Web, POP/SMTP, zip compression/decompress

Ludwig-Maximilians-Universität München

Prof. Hußmann

Squeak as a Classroom Tool for Schools

- · Vision:
 - Children use complex multimedia computations (graphics, sound, animations) like a desktop calculator
- Example: Physics
 - experiments regarding physical observations
 - » Building a computer model of real-life behaviour
 - Video: The Gravity project
- · Prerequisites:
 - Fully visual programming
 - Large coverage of graphics and animation

Ludwig-Maximilians-Universität München

Prof. Hußmann

Multimedia-Programmierung – 4 - 13

4 Overview on Approaches to Multimedia Programming

- 4.1 History of Multimedia Programming
- 4.2 Squeak and Smalltalk: An Alternative Vision

Squeak

EToys: Visual Programming in Squeak

Introduction to Smalltalk

- 4.3 Director and Lingo: Advanced Multimedia Authoring
- 4.4 Frameworks for Multimedia Programming

Literature:

http://www.squeakland.org

Ludwig-Maximilians-Universität München

Prof. Hußmann

Electronic Toys: EToys

Alan Kay, EToys and Simstories in Squeak



"EToys are computer environments that help people learn ideas by building and playing around with them. They help an "omniuser" usually a child - create a satisfying and enjoyable computer model of the idea and give hints for how the idea can be expanded. SimStories are longer versions of EToys that like essays - string several ideas together to help the learner produce a deeper and more concerted project. A good motto for EToys and SimStories is: We make not just to have but to know. Another motto that applies here is: Doing with images makes symbols. That is, the progression of learning moved from kinaesthetic interactions with dynamic images to a symbolic expression of the idea."

Ludwig-Maximilians-Universität München

Prof. Hußmann

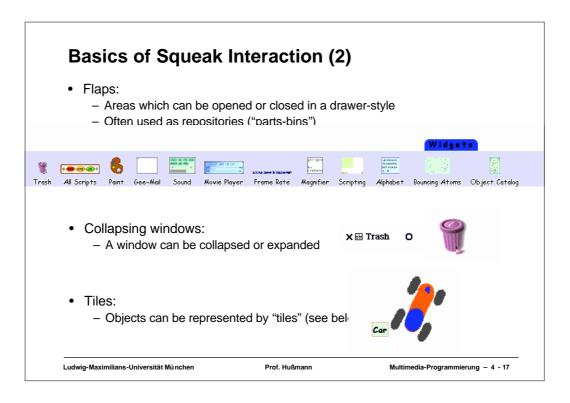
Multimedia-Programmierung – 4 - 15

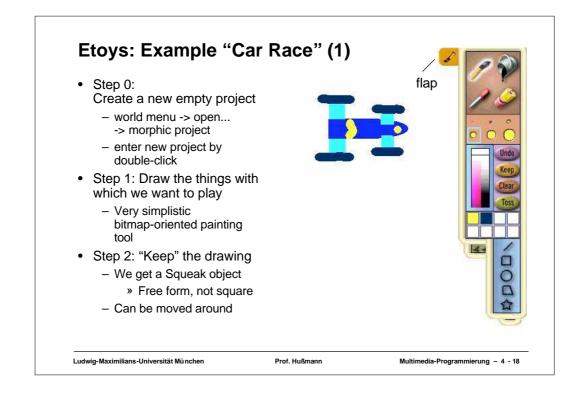
Basics of Squeak Interaction (1)

- Squeak assumes a three-button mouse
- · Menus are invoked by clicking on objects
 - clicking on surface opens "world" menus
- "Red"
 - Windows: left-button click
 - MacOS: simple click
- "Yellow"
 - Windows: middle-button click
 - MacOS: option + click
- "Blue"
 - Windows: right-button click
 - MacOS: **€** + click



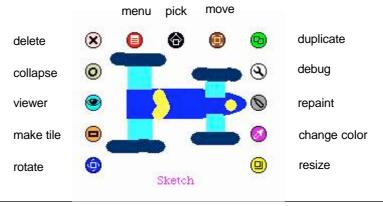
(A different colour mapping...)





"Halo" of a Squeak Object

- The "halo" is a circular graphic menu which can be invoked on any object by a mouse click
 - "blue" click
 - special "playfield configuration" (preferences): invoked just by mouse over



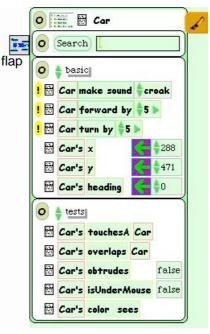
Ludwig-Maximilians-Universität München

Prof. Hußmann

Multimedia-Programmierung – 4 - 19

Squeak Viewers

- Step 3: Create a viewer (e.g. via the object's halo)
 - Special flap for quickly showing and hiding the viewer
 - Rename sketch in viewer e.g. to "Car"
- Shows categories of properties and commands for objects
 - Categories: Object is derived from a subclass in a complex class hierarchy
 - Viewer can show many different categories in parallel
- Commands can be immediately executed (exclamation mark button)
 - Car can be moved, turned (Note: Orientation to be set in "rotate" mode to define direction of movement)




Ludwig-Maximilians-Universität München

Prof. Hußmann

Squeak Scripts

- Script.
 - simple sequence of commands
 - executed under user control or automatically through a timer ("ticking").
- Represented by windows
 - created by drag-and-drop
 - "Tiles" represent objects and actions
- · Step 4: Create a script
 - "add new script" in viewer
 - drag "empty script" onto surface
- Step 5: Add forward command
 - drag it from the Car viewer
 - adjust the parameter(s)



Ludwig-Maximilians-Universität München

Prof. Hußmann

Multimedia-Programmierung – 4 - 21

Running a Script

- Step 6: To control all scripts, use a new script control object.
 - To be found under the "Widgets" flap, like many other helpful tools
- · All scripts of the project are simultaneously started and stopped through one button
 - Again just one drag operation to instantiate the object
- Example: Now car can be "driven" forward (till the border of the screen)

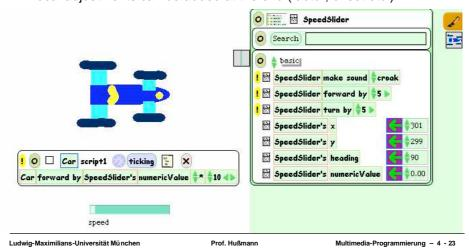


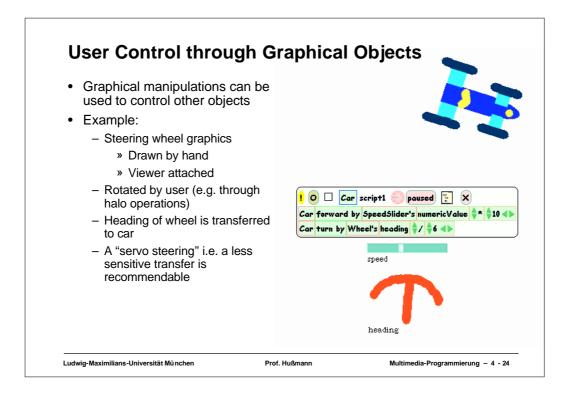
Ludwig-Maximilians-Universität München

Prof. Hußmann

Object Interaction in Scripts

- Parameters of script commands can be computed from other objects' properties (by dragging the property onto the parameter location)
- Local adjustments can be added at the end (factor, offset etc.)





Watcher

- The values of object properties can be easily shown on the screen
 - Updated regularly and automatically
- Technically, this is an "Observer" mechanism
 - Hidden behind simple drag&drop interface
- Watcher:
 - Simple watcher (value), Detailed watcher (value plus label)
 - Can be obtained from menu left of property (in viewer)
 - Can be placed anywhere on screen



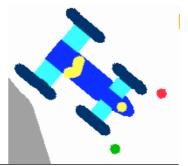
Ludwig-Maximilians-Universität München

Prof. Hußmann

Multimedia-Programmierung – 4 - 25

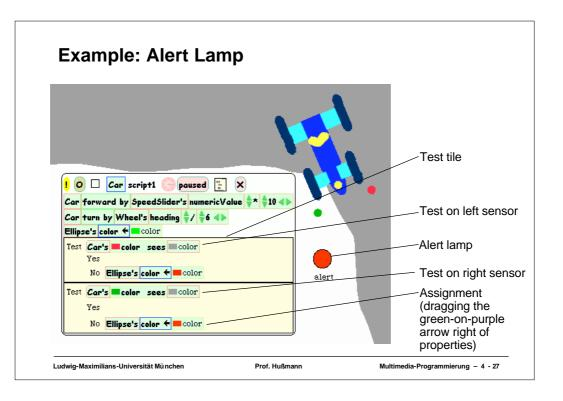
Sensors for Environment

- Squeak objects can easily observe where they are currently located
 - Through coordinates
 - Simpler: through colours
- Sensors
 - Realizable as special parts of the graphics with a unique colour
 - "color x sees color y" test: Which colour is below the sensor?
- Example:
 - Grey road, car with two sensors
 - Alert lamp shall go red when one of the sensors is not on road



Ludwig-Maximilians-Universität München

Prof. Hußmann



Example: Auto-Steering

- Interaction among objects can be designed in communication loops
- Example:
 - Car automatically moves forward
 - Sensor detects border of road
 - Car automatically steers to stay on the road
- Enables complex interactive learning experiences (setting up feedback loops)



Wheel control better removed at this stage?